



REAL SOLUTIONS IN CONSTRUCTION

# yibrafoam | yibradyn

Technical information about the product and about vibration isolation





REAL SOLUTIONS IN CONSTRUCTION

#### Why vibration isolation

Industry, transport, and residential construction increasingly coming closer together. This proximity results in impairments due to noise and vibrations.

#### Which problems occur

Without appropriate measures, buildings, the people who live in them, machines, and machine foundations or sensitive components are defenseless against vibrations from the immediate surroundings. Undesirable or excessively powerful vibrations can also occur in buildings or industrial plants. Secondary airborne noise also increases, since structural elements such as ceilings or walls are also stimulated.

#### Solution

PURASYS vibrafoam and PURASYS vibradyn provide effective protection against vibrations and shock. These high-tech PUR elastomers can be used as full surface, point, or strip bearings between the structural components match the relative component geometry or as tailor-made molded parts. We can offer you 13 standard materials (5 for PURASYS vibradyn) as well as the possibility of producing special types in many colors and thicknesses. Our team of highly qualified employees will support you or will draw up individual solutions after a detailed analysis. In addition to our PUR materials, we can also offer solutions involving the use of rubber granulation from our subsidiary, KRAIBURG Relastec GmbH & Co. KG. DAMTEC® vibra is a series of acoustic insulation mats made of cellular rubber and rubber granulates made from recyclate.

#### Possible ways to isolate receiver and source

In vibration technology, a distinction is made between the receiver and the source. As a basic principle measures may be carried out on the interference source (rail operations, industrial plant), for example through the use of mass-spring systems, ballast mats, or using isolating machine foundations. Isolation of vibrations can also be achieved at the receptor (buildings next to the railway, precision machines in industrial operations), for example through the use of elastic building foundations or specific isolation of certain areas or levels in the building. Source isolation is generally much more efficient but cannot always be carried out retrospectively. We can therefore offer you also effective and economic solutions for vibration isolation at the receptor.

# **Benefits of vibration isolation**

# for buildings

Reliable vibration protection for a building or for parts of a building against external interference sources and their vibrations (also insulation of footfall), improvement of market value (respectively building value), enhanced life and workplace quality, and a viable solution for the future and the anticipated increase in comfort standards that will be aspired to

# for machines

Isolation against disruptive machine vibrations, higher precision performance, less wear, longer machine service life, better working conditions

#### • for machines and industrial components

The benefits can be many and varied. For example, units or components can run more quietly, can produce with less wear, and, at the same time, can be-come more long-lasting and resistant to chemicals and oils. PURASYS **vibra**foam and PURASYS **vibra**dyn can be useful as a high-quality seal or as a structural component tolerance compensator with extremely high resilience









"Due to its properties, PURASYS **vibra**foam is suitable for almost any application."

PURASYS **vibra**foam is a cellular elastomer made of a special kind of polyether urethane. Elastomer springs are used in mechanical engineering and in the construction sector to isolate and/or damp vibration levels. PURASYS **vibra**foam elastomers exhibit outstanding characteristics as both pressure and compression-loaded springs. For almost every application, there are 13 basic types of PURASYS **vibra**foam available, ranging from SD 10 to SD 1900 (Fig. 1). The desired requirements can be achieved easily through an appropriate selection of PURASYS **vibra**foam types, support surface area, and construction height.

PURASYS **vibra**foam is available as mats for maximum floor coverage, but can also be obtained in the form of technical molded parts.

If necessary, special types with exactly matched strength can be produced. This defines the special properties of the material. In contrast to non-cellular elastomers, the fine cellular structure of PURASYS **vibra**foam contains enclosed volumes of gas. This makes the material volume-compressible in response to static as well as dynamic loads. It is therefore suitable for use on large surface areas in constructions made of locally mixed concrete.

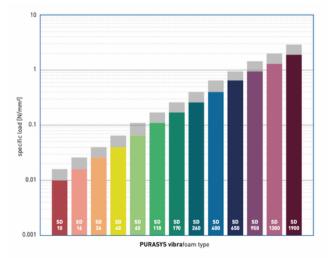


Fig. 1: The PURASYS vibrafoam materials

# The static load deflection curve of PURASYS vibrafoam

Fig. 2 shows the quasi-static load-deflection curve from a pressure test conducted on PURASYS **vibra**foam material.

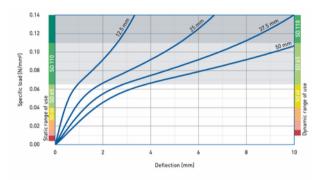


Fig. 2: Quasi-static load deflection curve of a PURASYS vibrafoam material (SD 65)

Under low compression, the material exhibits an almost linear characteristics curve. The long-term static loading of these flexible bearings should lie within this range. The left scale shows the optimum static application range for each type of PURASYS **vibra**foam.

As loading on these bearings increases, the spring characteristic curve trends downwards (light-grey area). PURASYS **vibra**foam reacts in a very soft way to additional static and dynamic forces. In this dynamic application range, vibration isolation is at an optimum level. The right-hand scale indicates the optimum dynamic range for each type of PURASYS **vibra**foam.

As compression levels rise, the characteristic curve follows a progressive line (dark grey area). Due to the specific properties of PURASYS **vibra**foam, the material is unaffected by brief peak loads. The polymer structure also makes it possible, after brief high peak loads, for the material to return almost to its original position. The compression set defined in EN ISO 1856 is less than 5% for most types of PURASYS **vibra**foam (please refer to the product data sheets for more precise details)



### The dynamic properties

Fig. 3 shows the relationship between the quasi-static and the dynamic modulus of elasticity (for 10 Hz and 30 Hz) at given load levels.

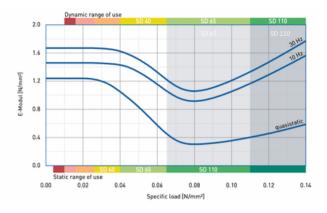


Fig. 3: Modulus of elasticity of a PURASYS vibrafoam material (SD 65)

Due to its polymer structure, the intrinsic damping in PURASYS **vibra**foam causes the dynamic modulus of elasticity to exhibit higher values than the static modulus of elasticity. Depending on frequency and compression level, the strength reinforcement factor of PURASYS **vibra**foam materials measures 1.5 - 4.

The characteristic curve shown here for the quasistatic and the dynamic modules of elasticity indicates a minimum in the central dynamic application area. Despite slight spring compression action, the material at this minimum still exhibits optimum vibrationisolating properties.

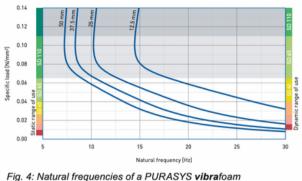


Fig. 4: Natural frequencies of a PURASYS vibrafoan material (SD 65)

The dynamic characteristics of the modulus of elasticity are frequency-dependent. In practice, a good approximation for most applications is to select the dynamic modulus of elasticity for 10 Hz. Fig. 4 shows the computed natural frequency of a system comprising a compact mass and a flexible mounting made of PURASYS **vibra**foam, dependent on load (basis: dynamic modulus of elasticity at 10 Hz). The desired natural frequency of the system can be achieved through an appropriate choice of construction height.

### The damping characteristics

PURASYS **vibra**foam materials are damped spring elements. This means that, when PURASYS **vibra**foam materials are subjected to alternating dynamic loads, a proportion of the mechanically introduced energy is converted into heat. The damping characteristics are described by the mechanical loss factor  $\eta$ . For PURASYS **vibra**foam materials, these values are between 0.09 and 0.25 (please consult the product data sheets for more precise details).







EAL SOLUTIONS IN CONSTRUCTION

"Due to its superlative dynamic properties, PURASYS **vibra**dyn is also suitable for exceptionally challenging applications."

PURASYS **vibra**dyn is a closed-cell elastomer and it is made of a special kind of polyether urethane. Thanks to its structure, this material absorbs almost no fluids and can therefore be used in pressing groundwater.

There are 5 basic types of PURASYS **vibra**dyn, S 75 to S 1500, to suit virtually any application scenario (Fig. 5). The desired requirements can be achieved easily through an appropriate selection of PURASYS **vibra**dyn types, support surface area, and construction height.

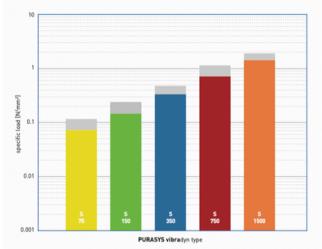


Fig. 5: The PURASYS vibradyn materials



#### The static load deflection curve of PURASYS vibradyn

Fig. 6 shows the quasi-static load deflection curve from a pressure test conducted on PURASYS **vibra**dyn material.

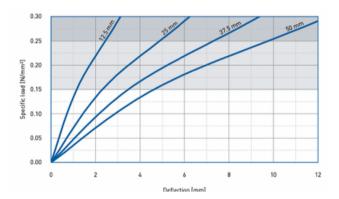


Fig. 6: Quasi-static load deflection curve of a PURASYS vibradyn material (S 150)

As with the PURASYS vibrafoam types, the loaddeflection curve of PURASYS vibradyn types can be subdivided into three areas. The linear characteristic curve in the static working area follows a ,degressive', i.e., downward trending characteristic curve in the dynamic operating range (a light grey area). At higher levels of compressive force, the characteristic curve begins to follow a ,progressive', i.e., upward-trending line (a dark grey area).

#### The dynamic properties

Fig. 7 shows the quasi-static and the dynamic modulus of elasticity (for 10 Hz and 30 Hz) at given load levels.

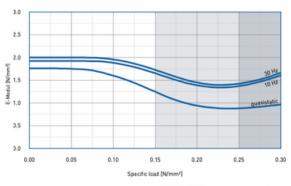


Fig. 7: Modulus of elasticity of a PURASYS vibradyn material (S 150)





REAL SOLUTIONS IN CONSTRUCTION

PURASYS **vibra**dyn materials exhibit very small rigidity reinforcing factors and are therefore suitable for vibration-isolating applications, even when these involve high dynamic requirements.

Fig. 8 shows the calculated natural frequency of a system consisting of a compact mass and an elastic bearing made of PURASYS **vibra**dyn, dependent upon the loading level (basis: dynamic modulus of elasticity at 10 Hz). With PURASYS **vibra**dyn, the systems involved in vibration damping can be tuned very low. This achieves highly effective vibration isolation.

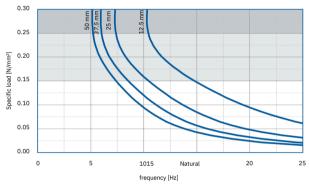


Fig. 8: Natural frequencies for a PURASYS **vibra**dyn material (S 150)

# The damping characteristics

PURASYS **vibra**dyn materials have very low levels of damping. The mechanical loss factor  $\eta$  for all types of PURASYS **vibra**dyn is less than 0.06 (please refer to the product data sheets for more precise details).

# **Notes**



# **KRAIBURG** PURASYS

111

(B)C

1110



REAL SOLUTIONS IN CONSTRUCTION

Pr

# The shear modulus

Structural bearings made of PURASYS **vibra**foam/ **vibra**dyn materials can be also subjected to shear forces. Always ensure that the shear modulus is less than the corresponding modulus of elasticity. This applies to dynamic as well as static loadings. You can find information about these shear moduli in the relevant product data sheets. The quasi-static shear characteristic curve describes a relatively linear path.

# The form factor

The rigidity and/or the load-deflection curve of the cellular elastomer is dependent in part on the volumetric compressibility level of the PURASYS vibrafoam/vibradyn material. The more compact the types of PURASYS vibrafoam/vibradyn are, the lower their respective levels of volumetric compressibility. The parameter of form factor q (= surface subjected to load/curved surface area) makes it possible to determine the values for suspension action, dynamic modulus of elasticity, and natural frequency for the prevailing geometry of the bearing. The dependent relationships between these properties and the form factor are itemized on page 3 of the product data sheets for each type of PURASYS vibrafoam/vibradyn. These figures serve as correction values to the graphs on page 2 of the data sheets.

# Static and dynamic properties when subject to continuous load

Elastic vibration bearings tend to exhibit load-dependent creepage characteristics. Continuous high levels of load can alter the static and dynamic properties of an elastomer. However, the limit values stipulated for PURASYS **vibra**foam/**vibra**dyn are selected for the permitted levels of load in such a way that no significant change in the dynamic modulus of elasticity does occur, even over very long periods.

# **Influence of temperature**

The operational temperature range of PURASYS **vibra**foam/**vibra**dyn materials should lie between -30°C and +70°C. The details provided in the product data sheets apply to typical climates (room temperature). Temperature-dependent changes in the dynamic modulus of elasticity at different temperatures are itemized in the detailed data sheet and must be considered in the design.

# **Dependency on amplitude**

The dynamic properties of PURASYS **vibra**foam/ **vibra**dyn materials are only slightly dependent on amplitude (see detailed data sheet), so this factor can be treated as insignificant.

# **Fire characteristics**

The classification of PURASYS **vibra**foam/**vibra**dyn materials is defined in DIN EN ISO 11925-1 as Class E (EN 13501-1). There is no risk of corrosive gas fumes being created in the event of fires. The composition of these materials is similar to that of organic materials such as wood or wool.

# **Resistance to environmental influences and chemicals**

PURASYS **vibra**foam/**vibra**dyn materials are resistant to water, concrete, oils, and diluted acids and lyes. More precise information about their resistance to environmental conditions and chemicals can be found in the data sheet 'Stability against chemical influences.'



The



# **Vibration isolation**

The transmission of undesirable mechanical vibrations to the structure requiring protection can be reduced by the right choice of vibration isolation material. With the help of a damped spring, depending On the type of insulation, the source can be isolated from the receiver or vice versa. Since PURASYS vibrafoam/vibradyn materials are 'visco-elastic' construction elements, they perform the role of a damped/slightly damped spring.

# The simple computational model

The simple physical model of a one-dimensional mass-spring system (Fig. 9) can be used to analyze many vibration problems.

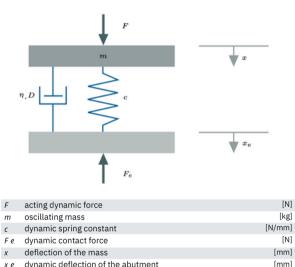


Fig. 9	9: One-dimensional mass-spring system

mechanical loss factor

Lehr's damping factor

A free linear-damped oscillation is described by the following equation of motion:

#### Formula 1

n

D

$$\ddot{x} + 2 \cdot D\omega_0 \dot{x} + \omega_0^2 x = 0$$

x, x respect to time	[mm/s], [mm/s²]
$\omega 0$ natural angular frequency of an undamped	ed oscillation [1/s]

The following relationship exists between the mechanical loss factor  $\eta$  and damping factor:

# Formula 2

 $\eta = 2 \cdot D$ 

If the mass is moved out of its rest position by an external force applied for a short time, this causes free, damped oscillations to occur at natural frequency f' (Fig. 10). In a first approximation, the natural frequency of the damped systemf' is essentially equal to the natural frequency of the undamped system f0  $(\eta^2/4 \ll 1)$ :

#### Formula 3

$$f_0 = \frac{\omega_0}{2 \cdot \pi} = \frac{1}{2 \cdot \pi} \sqrt{\frac{c}{m}} = \frac{1}{T}$$

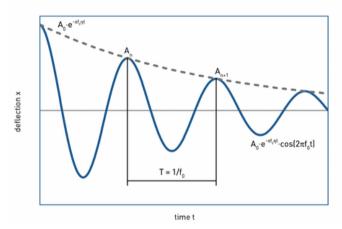


Fig. 10: Free damped vibration

f	excitation frequency	[Hz]
f'	natural frequency of a damped oscillation	[Hz]
f 0	natural frequency of an undamped oscillation	[Hz]
Т	period duration	[s]
t	time	[s]

Due to the damping action, amplitude declines over time. The speed at which the amplitude diminishes depends on the damping or the mechanical loss factor. The relationship between damping and the ratio of two consecutive amplitude maximums is provided by:

#### Formula 4

[]

$$\frac{A_{n+1}}{A_n} = e^{-2\cdot D\pi} = e^{-\eta\pi}$$

An amplitude of the n-th oscillation

# [mm]

#### **Transfer function**

If the mass is excited into oscillation by a periodic force F with an amplitude of  $\hat{F}$  and an excitation frequency f this gives rise to oscillations with an amplitude of  $\hat{x}$ :

#### Formula 5

$$\hat{x} = \frac{\hat{F}}{c} \frac{1}{\sqrt{\left[1 - \left(\frac{f}{f_0}\right)^2\right]^2 + \eta^2 \left(\frac{f}{f_0}\right)^2}}$$

$$\hat{x} \quad \text{deflection amplitude of a driven oscillation}$$

$$\hat{f} \quad \text{amplitude of the acting dynamic force}$$

[mm]

[N]

In its attenuated condition, the mass oscillates at excitation frequency *f*. The excessive amplitude increase at the system's resonance frequency depends upon mechanical damping. Due to the damping action available in PURASYS **vibra**foam/**vibra**dyn materials, this amplitude peak is only small in magnitude.

Vibration isolation is described by transmission function V. With force excitation (source insulation), the ratio of dynamic mounting force  $\hat{F}e$  and the reciprocal force excitation level  $\hat{F}$  are indicated. In contrast, with travel excitation (receiver isolation), the amplitude ratio of mass  $\hat{x}$  and the substrate  $\hat{x}e$  is considered. The transfer function, therefore, yields the mathematical relationship between the system response and the action exerted thereon and is dependent on the frequency ratio *f/f0* and on the damping.

Formula 6:  

$$V = \sqrt{\frac{1 + \eta^2 \left(\frac{f}{f_0}\right)^2}{\left[1 - \left(\frac{f}{f_0}\right)^2\right]^2 + \eta^2 \left(\frac{f}{f_0}\right)^2}}$$
v transfer function []

The effectiveness of an elastic bearing is frequently quoted as an insulation efficiency rating *I* in percent or as a transmission factor *L* in dB.

# Formula 7 and 8

$$\begin{split} I &= 100 \cdot \left[ 1 - \sqrt{\frac{1 + \eta^2 \left(\frac{f}{f_0}\right)^2}{\left[ 1 - \left(\frac{f}{f_0}\right)^2 \right]^2 + \eta^2 \left(\frac{f}{f_0}\right)^2} \right]} \\ L &= 20 \cdot \log \left[ \sqrt{\frac{1 + \eta^2 \left(\frac{f}{f_0}\right)^2}{\left[ 1 - \left(\frac{f}{f_0}\right)^2 \right]^2 + \eta^2 \left(\frac{f}{f_0}\right)^2} \right]} \end{split}$$

1	isolation efficiency rate	[%]
L	transmission factor	[dB]

Fig. 11 illustrates the transmission factor for three different mechanical loss factors. An insulation effect is only provided for the frequency range  $f/f0 > \sqrt{2}$ . Below the  $\sqrt{2}$  multiple of resonance frequency, mechanical vibration levels are amplified by physically induced amplitude peaks.

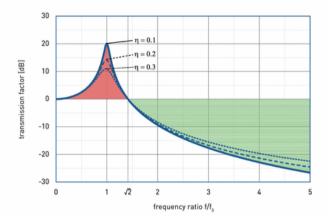


Fig. 11: Transmission factor for various mechanical loss factors

# Natural frequency and damping action of vibration systems with PURASYS vibrafoam/vibradyn

For the simplest design scenario involving a vibration bearing with a type of PURASYS vibrafoam/ vibradyn in accordance with the static design rating for compressive force, the computed natural frequency can be obtained by consulting page 2 of the product data sheets.

The calculation of natural frequency involves formula 3. Here, the dynamic spring constant of the bearing is determined as follows: Formula 9

$$c=\frac{EA}{d}$$

Ε	dynamic modulus of elasticity contact	[N/mm2]
Α	surface area	[mm2]
d	material thickness	[mm]

As an alternative to formula 3, the following formula can be used:

#### Formula 10

$$f_0 = 15.76 \cdot \sqrt{\frac{E}{d\sigma}}$$

surface compression caused by the weight of the oscillating mass

[N/mm2]

The modulus of elasticity *E* to be used for the corresponding surface pressure can be found on page 2 of the product data sheets. When calculating the dynamic spring constant using formula 9 and natural frequency using formula 10, ensure that the material thickness for PURASYS **vibra**foam/**vibra**dyn should be applied in unloaded conditions. For sequential switching and a combination of elastomer springs, the natural frequency obtained using formula 3 must be computed from the level of total rigidity.

This computational model is also valid for shear loads. However, in this case, the dynamic shear modulus should be used.

The isolation level and value of the elastic bearing can be calculated using formula 7 and formula 8 for the corresponding frequency ratio as a function of the prevailing mechanical loss factor.

These two parameters, dependent upon natural and interference frequency, are illustrated for the simplified case ( $\eta$ =0) in the detailed data sheet.

The calculation of natural frequency, assisted by static suspension action as applied to the design of forms of undamped vibration isolation (e.g. steel springs), is not suitable for calculating the natural frequency of a PURASYS **vibra**foam/**vibra**dyn bearing.

# Modeling

The modeling of a vibration system with one degree of freedom is usually enough to create a mechanical one-dimensional analogous model of the mass-spring system. This presupposes theoretically dynamic, infinitely rigid, compact masses and a dynamically rigid foundation. This case generally applies to excitation masses that are very small compared to the mass of the foundation as a first approximation. Here it is usually sufficient to know the lowest resonant frequency of the system. Additional natural frequencies can be observed when linked to structures with many other discrete individual masses and springs. It can be advisable to extend the model suitably for this case. Particularly high levels of isolation efficiency can, for example, be achieved by using a dual-mass vibration source.

### Notes





### KRAIBURG PuraSys GmbH & Co. KG

Porschestraße 1 · 49356 Diepholz / GERMANY Fon +49 (0) 5441. 5954-0 · Fax +49 (0) 5441. 5954-24 info@kraiburg-purasys.com · www.purasys.com

© KRAIBURG PuraSys GmbH & Co. KG All information is provided without guarantee and is subject to changes.



PAC International, LLC. 2000 SE 4th Ave Canby, OR 97013 866-774-2100 info@pac-intl.com www.pacinternationalllc.com