

PAC PRO SERIES



RSIC-CWB



RSIC-CWB

(36 Lb Acoustical Rating)




RSIC-CWBHD/DD


(72 Lb Acoustical Rating)
HD/DD= Heavy Duty/Double
Deflection




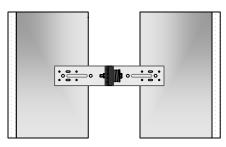
RSIC-CWBHD/DD-DC

(72 Lb Acoustical Rating)
DC= Deflection Control









RSIC is the Low Cost, High Performance, Noise control Solution

The **RSIC-CWB** is designed for use with any wood or steel framed system where a dropped ceiling, or secondary structure is needed such as a chase wall system. The RSIC-CWB isolator installs to the side of the ceiling or wall framing members. The RSIC-CWB Isolator has an acoustical design load rating of 36 lbs lbs per isolator. The RSIC-CWBHD/DD Isolator has an acoustical design load rating of 72 lbs. The RSIC-CWBHD/DD-DC has an acoustical design load rating of 72 lbs.

Wood	
Steel	
Metal deck	
Apartment	
Retail	
Conference Rooms	

Condo		
Commercial		
Recording Studio		
Home Theater		
Commercial theater		

RSIC-CWB specifications:	
Acoustical design load:	36 lbs or 72 lbs
Total deflection	3 mm
Double deflection	Yes (1.5 mm)
Made with Recycled content	Yes
Low VOC treated	Yes
Adjustable	Yes
Cavity min	2"
Cavity Max	4"
Adjustment limit	2"
Use on Ceilings	Yes
Use on walls	Yes
New Construction	Yes
Retro Fit	Yes
Assembled In USA	Yes